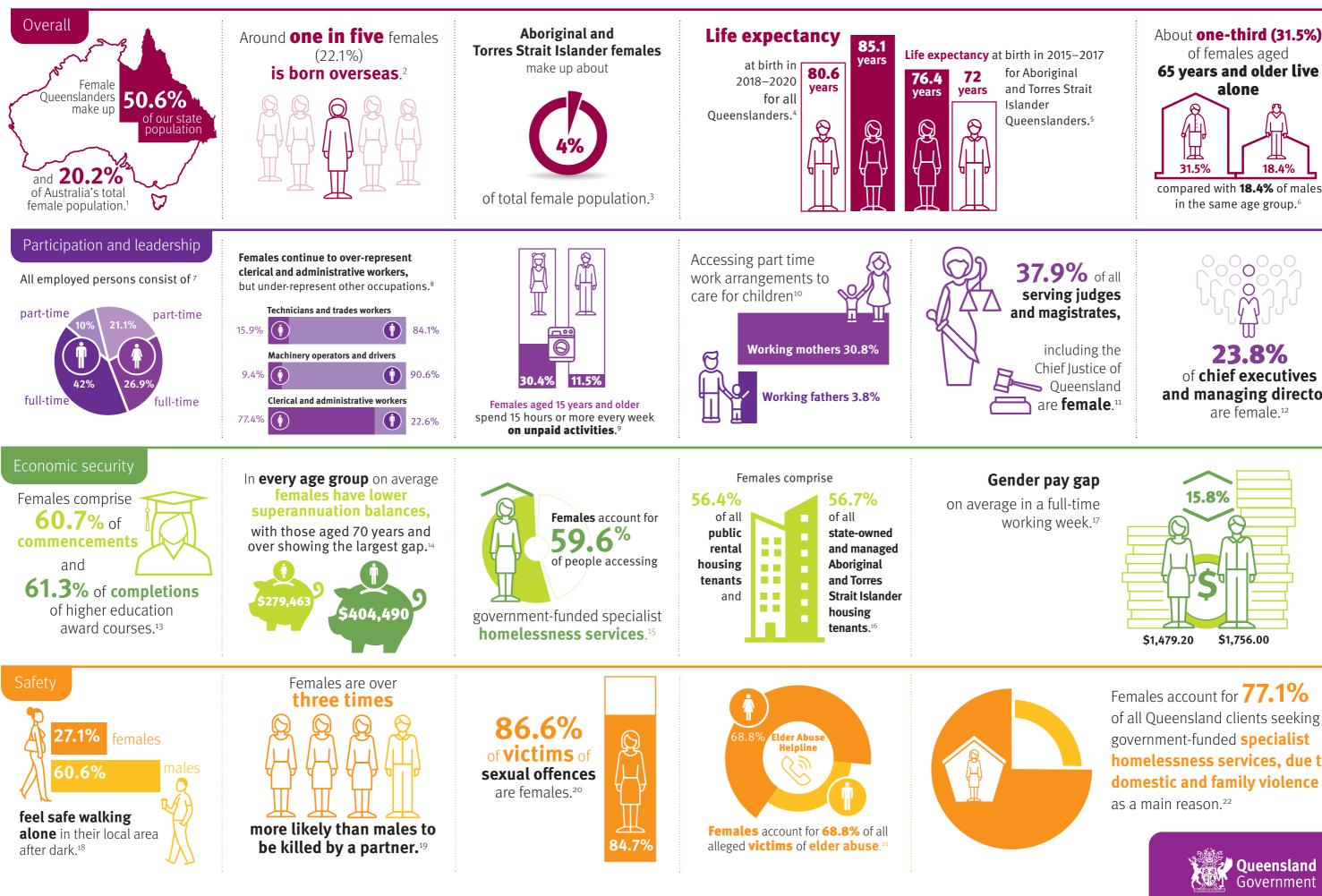
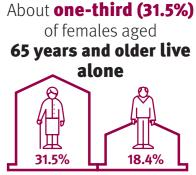
## Queensland Women's Strategy 2016–21 2021 Gender Equality Report Cards - in brief







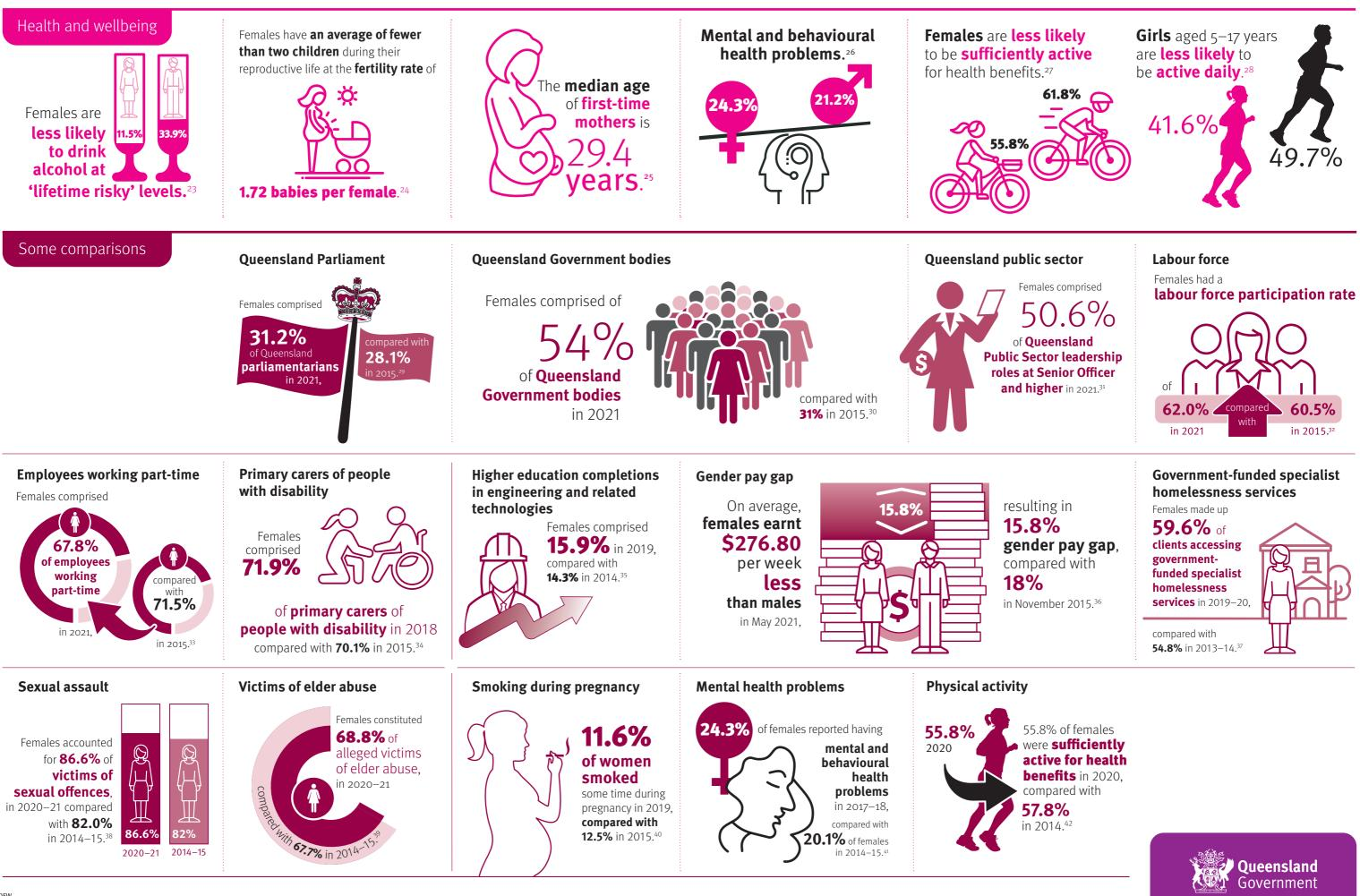
in the same age group.<sup>6</sup>



and managing directors

Females account for 77.1% of all Queensland clients seeking government-funded **specialist** homelessness services, due to domestic and family violence

# Queensland Women's Strategy 2016–21 2021 Gender Equality Report Cards - in brief





### References

### For full details of the references, contact the Office for Women (women@qld.gov.au)

- Australian Bureau of Statistics, 2021, National, state and territory population, September 2021, 'Population – states and territories', cat. no. 3101.0.
- Australian Bureau of Statistics, 2017, 2016 Census of Population and Housing, 'Queensland (State/Territory), cat. no. 2003.0.
- 3. Australian Bureau of Statistics, 2017, 2016 Census of Population and Housing, cat. no. 2001.0.
- 4. Australian Bureau of Statistics, 2021, Life tables, states, territories and Australia, 2018–2020, cat. no. 3302.0.55.001.
- Australian Bureau of Statistics, 2018, Life tables for Aboriginal and Torres Strait Islander Australians, 2015–2017, cat. no. 3302.0.55.003.
- Australian Bureau of Statistics, 2017, 2016 Census of Population and Housing, cat. no. 2001.0.
- Australian Bureau of Statistics, 2020, Labour force, Australia, September 2020, cat. no. 6202.0.
- 8. Australian Bureau of Statistics, 2021, Labour force, Australia, detailed, quarterly, August 2021, cat. no. 6291.0.55.001.
- 9. Australian Bureau of Statistics, 2017, 2016 Census of Population and Housing, cat. no. 2001.0.
- 10. Australian Bureau of Statistics, 2018, Childhood education and care, Australia, June 2017, cat. no. 4402.0.
- The Australasian Institute of Judicial Administration (AIJA), 2020, AIJA Judicial gender statistics: Number and Percentage of Women Judges and Magistrates at 30 June 2020.
- 12. Australian Bureau of Statistics, 2021, Labour force, Australia, detailed, quarterly, Jul 2021, cat. no. 6291.0.55.001. Note: Extreme caution

should be used when making inferences from these statistics (i.e. comparing the data between years). The labour force statistics are based on a sample and are subject to sampling error, that is, the estimates will exhibit large volatility in quarterly changes. As the data are referring to a very small/ specific category of occupations, the volatility is likely to be exacerbated, even when averaging four quarters of data.

- Australian Government Department of Education and Training, Higher Education Data Collections, uCube, extracted
  19 October 2021.
- Australian Bureau of Statistics, 2019, Microdata: Income and Housing, 2017–18, cat. no. 6541.0.30.001, data generated using ABS TableBuilder.
- Australian Institute of Health and Welfare, 2020, Specialist homelessness services 2019–20, Supplementary tables – Queensland.
- Queensland Department of Housing and Public Works, SAP R/3@31 August 2020, unpublished data.
- 17. Australian Bureau of Statistics, 2021, Average weekly earnings, Australia, May 2021, cat. no. 6302.0.
- 18. Australian Bureau of Statistics, 2017, Personal Safety, Australia, 2016, cat. no. 4906.0.
- 19. Coroners Court of Queensland, Queensland domestic and family homicide statistical database, unpublished data. Data is preliminary only and is subject to change as more information is gathered as part of the coronial investigation.
- 20. Queensland Police Service, data current as at July 2021.
- 21. Elder Abuse Prevention Unit (EAPU), 2021, Year in review 2020-21, unpublished data.
- 22. Australian Institute of Health and Welfare, 2021, Specialist homelessness services 2019–20, Supplementary tables -Queensland.
- 23. Queensland Health, 2020, The health of Queenslanders 2020. Report of the Chief Health Officer Queensland.
- 24. Australian Bureau of Statistics, 2020, Births, Australia, 2019, cat. no. 3301.0.

#### 25. ibid.

- 26. Australian Bureau of Statistics, 2018, National health survey: first results, 2017–18, cat. no. 4364.0.55.001.
- 27. Queensland Health, 2020, The health of Queenslanders 2020. Report of the Chief Health Officer Queensland.
- 28. ibid.
- 29. Queensland Parliament, Members current members including Ministers and shadow Ministers, accessed 6 September 2021.
- 30. Queensland Government Department of Premier and Cabinet, Register of Appointees to Queensland Government Boards, unpublished data.
- 31. Queensland Government Public Service Commission, Queensland public sector quarterly workforce profile.
- 32. Australian Bureau of Statistics, Labour force, Australia, cat. no. 6202.0. (Note: Due to the unavailability of a trend labour force participation rate for 2020, a seasonally adjusted labour force participation rate for 2020 is included.)
- 33. ibid.
- 34. Australian Bureau of Statistics, Disability, ageing and carers, Australia, cat. no. 4430.0.
- 35. Australian Government Department of Education and Training, Higher Education Data Collections, uCube, extracted 25 October 2021.
- 36. Australian Bureau of Statistics, Average weekly earnings, Australia, cat. no. 6302.0.
- 37. Australian Institute of Health and Welfare, Specialist homelessness services, Supplementary tables — Queensland.
- 38. Queensland Police Service, data current as at July 2021.
- 39. Elder Abuse Prevention Unit, Year in review, unpublished data.
- 40. Queensland Health, Queensland perinatal statistics.
- 41. Australian Bureau of Statistics, National health survey, cat. no. 4364.0.55.001.
- Queensland Health, The health of Queenslanders. Report of the Chief Health Officer Queensland.

